

SEDONA FIRE DISTRICT FIRE CHIEF REPORT

FEBRUARY 2014

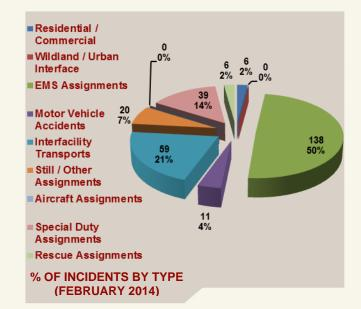
Presented to the Fire Board by Fire Chief Kris Kazian on March 19, 2014

SIGNIFICANT INCIDENTS / FIRES

SATURDAY FEBRUARY 2, 2014 at approximately 12:40 AM: Sedona Fire District responded to a reported fire on the exterior patio at the 100 block of Bristlecone Pines Road. On arrival, crews found the resident using a garden hose to suppress a fire at a built-in BBQ. The resident stated they had used the BBQ earlier that evening. The cause of the fire was in the improper installation of a natural gas BBQ. The BBQ was installed too close to combustible wood frame construction.

DONATIONS - JANUARY/FEBRUARY 2014:

\$300 – Walmart \$ 50 – Conklin \$100 – Antes \$100 – Shannon \$ 50 – Ziegler \$ 50 – Preuss \$100 – Pontarelli \$ 50 – Stephens



TOTAL = \$800

CALL SUMMARY (YEAR TO DATE 2014)

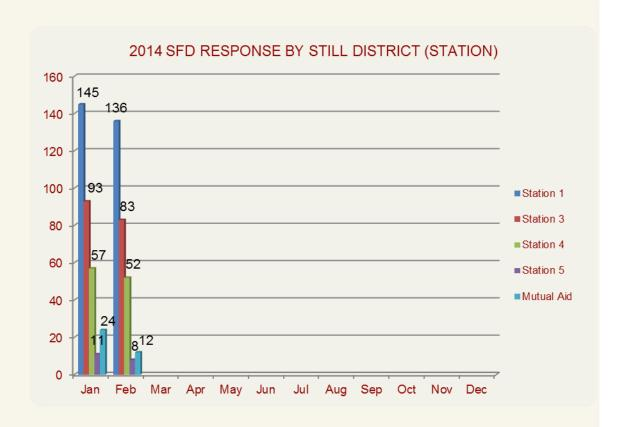
INCIDENT TYPES	JAN	FEB	MAR	APRIL	MAY	JUNE	JULY	AUG	SEP	ОСТ	NOV	DEC	2014 YTD TOTALS	2013 YTD TOTALS
Residential / Commercial Assignments	7	6	0	0	0	0	0	0	0	0	0	0	13	19
Wildland / Urban Interface	0	0	0	0	0	0	0	0	0	0	0	0	0	0
EMS Assignments	144	138	0	0	0	0	0	0	0	0	0	0	282	291
Motor Vehicle Accidents	16	11	0	0	0	0	0	0	0	0	0	0	27	21
Interfacility Transports	75	59	0	0	0	0	0	0	0	0	0	0	134	94
Still / Other Assignments	18	20	0	0	0	0	0	0	0	0	0	0	38	53
Aircraft Assignments	0	0	0	0	0	0	0	0	0	0	0	0	0	0
Special Duty Assignments	42	39	0	0	0	0	0	0	0	0	0	0	81	101
Rescue Assignments	4	6	0	0	0	0	0	0	0	0	0	0	10	3
TOTAL	306	279	0	0	0	0	0	0	0	0	0	0	585	582

SFD FIRE CHIEF REPORT

FEBRUARY 2014 Page 2 of 4

NOTE: Responses in a still district simply mean the location of the emergency incident and the closest fire station that would be responsible for responding as the closest unit.

Additionally, there are times multiple units respond to an incident which is not identified in this chart.

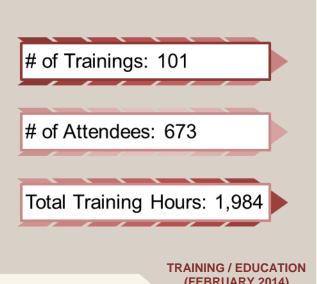


CALLS BY STILL DISTRICT SUMMARY (YEAR TO DATE 2014)

SFD STATION	JAN	FEB	MAR	APRIL	MAY	JUNE	JULY	AUG	SEP	ост	NOV	DEC	2014 YTD TOTAL	2013 YTD TOTAL
Station 1	145	136	0	0	0	0	0	0	0	0	0	0	145	150
Station 3	93	83	0	0	0	0	0	0	0	0	0	0	93	89
Station 4	57	52	0	0	0	0	0	0	0	0	0	0	57	75
Station 5	11	8	0	0	0	0	0	0	0	0	0	0	11	7
TOTAL	306	279	0	0	0	0	0	0	0	0	0	0	306	321
Mutual Aid Calls included in above Totals	24	12	0	0	0	0	0	0	0	0	0	0	24	24

SFD FIRE CHIEF REPORT

FEBRUARY 2014 Page 3 of 4



(FEBRUARY 2014) EMERGENCY RESPONSE

TIMES SUMMARY (FEBRUARY 2014):

TYPE OF CALL	# OF CALLS	AVERAGE RESPONSE TIME	# OF CALLS WITHIN 6 MIN	% OF CALLS WITHIN 6 MIN	# OF CALLS WITHIN 8 MIN	% OF CALLS WITHIN 8 MIN
Residential / Commercial	6	07:06	3	50.00%	5	83.33%
Wildland / Urban Interface	0	00:00	0	0.00%	0	0.00%
EMS	62	05:35	41	66.13%	51	82.26%
Motor Vehicle Accidents	9	05:15	7	77.78%	7	77.78%
Still / Other	15	07:05	7	46.67%	10	66.67%
Aircraft Assignments	0	00:00	0	0.00%	0	0.00%
Feb. 2014 Totals	92	6:15	58	63.04%	73	79.35%
Feb. 2013 Totals	90	7:13	51	56.67%	67	74.44%
Rescue Assignments	6	08:31	2	33.33%	3	50.00%
USFS Juris. Wildland			0	0.00%	0	0.00%

TRAINING INFORMATION:

The Training Office gathers information on post-secondary education, certificates of completion, and major conferences. SFD provides daily drills and other training; more significant events are included here.

Required Training:

- Firefighter Mark Beneitone presented the required OSHA
 Training Improving Chemical Facility Safety and Security to
 the members of the district.
- Reserve Firefighter Training was conducted on February 8, 9, 22, and 23 with five members participating.
- Engineers Jamie Ingrao and Rodrigo Sanchez conducted the Extrication and Stabilization Training.
- Training Division met with crews to cover training updates, class requests, secondary education, Firehouse reporting and SOPs.
- Members completed CEP and EMT refreshers.

Conferences:

CRM members Kevin Sullivan and Gary Johnson attended

the Improvised Explosives Workshop sponsored by the FBI and Phoenix Police. Job pertinence: Fire investigation and code enforcement; effective identification of possible improved explosives that may be encountered in the field.

 Our EMS Committee attended the AZDHS Community Paramedicine; this meeting will enable the committee with the various EMS updates and program development.

Associates/Bachelor's Degree:

Currently, several members are working toward Associates and Bachelor's Degrees.

Certificates:

SFD has ongoing maintenance of Paramedic and EMT certifications by members.

NOTE: Chart indicates average response times for various types of emergency calls in SFD. Please note Rescue Assignments (such as injuries on trails, helicopter rescues, swiftwater assignments, etc.) and Wildland incidents which occur in the primary jurisdiction of the US Forest Service have been separated from other responses to more fairly represent SFD's emergency response times.

SFD FIRE CHIEF REPORT

FEBRUARY 2014 Page 4 of 4

GRANTS UPDATE (FEBRUARY 2014).

AGENCY	DESCRIPTION OF REQUEST	AMOUNT *	SFD PORTION	STATUS
DHS	Backcountry rescue vehicle (Ranger) to better allow access and removal of patients	\$16,000	No Match Required	Application Not Submitted
DHS-Assistance to FF Grant (AFG)/Fire Prevention & Safety	Live fire extinguisher training simulator and related equipment	< \$10,000	<\$1,000	Application being completed
Governors Highway & Traffic Safety	Equipment to better access patients in vehicles that require technical rescue skills and equipment	\$12,140	No Match Required	Application being completed
DHS	5 HazMat gas monitors to replace outdated models-Regional grant application	Regional = \$30,000-\$35,000	No Match Required	Application submitted
DHS-AFG	Dispatch Consoles for Regional Telecommunication	\$250,000	\$25,000	Application submitted
DHS-AFG	Blue Card Incident Command training	\$80,000	\$8,000	Application submitted
DHS-AFG	Regional request for video conferencing (Bullhead City – Requesting/Lead Agency)	Regional = \$1,275,000 SFD share = ~\$200,000	\$20,000	Application submitted

^{*} The amounts listed above are estimated based on projected amounts requested; however, the actual amounts may vary based on the final projects and any restrictions or necessary changes to awarded grants.

REGIONAL COMMUNICATIONS CENTER ACTIVITY SUMMARY (YEAR TO DATE 2014):

PHONE CALL TYPES	JAN	FEB	MAR	APR	MAY	JUNE	JULY	AUG	SEP	ост	NOV	DEC	2014 YTD TOTALS	2013 YTD TOTALS
Wired 9-1-1	756	654	0	0	0	0	0	0	0	0	0	0	1,410	1,489
Wireless 9-1-1	1,579	1,435	0	0	0	0	0	0	0	0	0	0	3,014	2,851
Admin.	4,713	4,244	0	0	0	0	0	0	0	0	0	0	8,957	7,985
Intercom	53	71	0	0	0	0	0	0	0	0	0	0	124	196
Ringdown	455	409	0	0	0	0	0	0	0	0	0	0	864	763
TOTAL CALLS	7,556	6,813	0	0	0	0	0	0	0	0	0	0	14,369	13,284
% Change from 2013 to 2014	9.0%	7.2%	0%	0%	0%	0%	0%	0%	0%	0%	0%	0%		
Total Emergency Dispatches													2,390	2,390